



Verge is located at the southwest corner of Islington Avenue and The Queensway. The proximity to the QEW, Gardiner Expressway, and Highway 427, as well as Islington Station will draw people looking to live closer to downtown Toronto but without paying prices more common in the downtown core.

TheQueensway



Gardiner Expy_

NEIGHBOURHOOD



NEIGHBOURH OOD AMENITIES MAP

CAFÉS & RESTAURANTS

- 1. The Burger's Priest
- 2. California Sandwich
- 3. The Grille
- 4. RUDY
- 5. Sobeys
- 6. K&B Sushi
- 7. Moda Yoga
- 8. LBCO
- 9. Artisano Bakery
- 10.D Spot
- 11. Montana's
- 12.Chaban
- 13. Dino's Wood Burning Pizza
- 14.Fresh
- 15. The Pie Commission
- 16.Costco
- 17. Great Lakes Brewery
- 18.Tom's Dairy Freeze
- 19.Sanremo Bakery



SCHOOLS

- 1. Holy Angels Catholic School
- 2. Norsman Jr. Middle School
- 3. Bishop Allen Academy
- 4. St.Louis Catholic Elementary School
- 5. Castlebar Junior School
- 6. Park Lawn Jr. Middle School
- 7. Etobicoke School of the Arts
- 8. Kingsmill Secondary School


PARKS & RECREATION

- 1. Queenland Park
- 2. Coronation Park
- 3. Ourland Park
- 4. Winslow Dalesford Parkett
- 5. Jeff Healey Park Berry Road Park
- 6. Humberbay Shore Park
- 7. Islington Golf Club
- 8. Toronto Golf Club
- 9. Centennial Park

SHOPS

- 1. Saks Fifth Avenue
- 2. Nordstrom
- 3. Apple
- 4. The Hudson's Bay
- 5. Sport Chek
- 6. Gucci
- 7. H&M
- 8. Indigo
- 9. CF Sherway Gardens

CLOSE TO EVERYTHING



HUMBER COLLEGE -LAKESHORE CAMPUS

MINS

PEARSON AIRPORT & BILLY BISHOP

MINS

DOWNTOWN TORONTO

MINS

SHERWAY GARDENS

MINS

HIGHWAY 427

MINS

GARDINER EXPRESSWAY

MIN

ISLINGTON STATION

MINS

LAKESHORE BOARDWALK

MINS

EASY ACCESS TO TRANSIT

All major highways and both Toronto Airports





GEOGRAPHICALLY POSITIONED FOR GROWTH

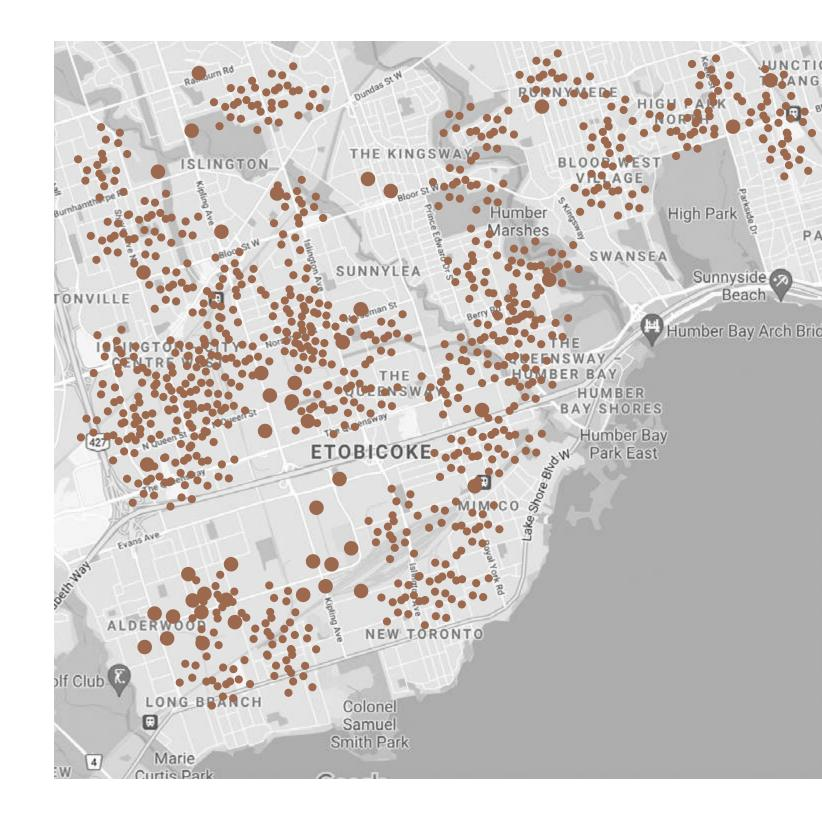
Etobicoke is positioned right between Toronto and Mississauga which are the two of the largest cities in the province.



THE QUEENSWAY & ETOBICOKE CORRIDOR

Positioned for revitalization and development

Over 33,000 condos in current development applications.



THE QUEENSWAY & ETOBICOKE CORRIDOR

The 2nd largest employment zone in the country:

The area around Pearson Airport is the second-largest employment zone in Canada with more jobs than the central business districts of Montreal, Vancouver and Calgary.



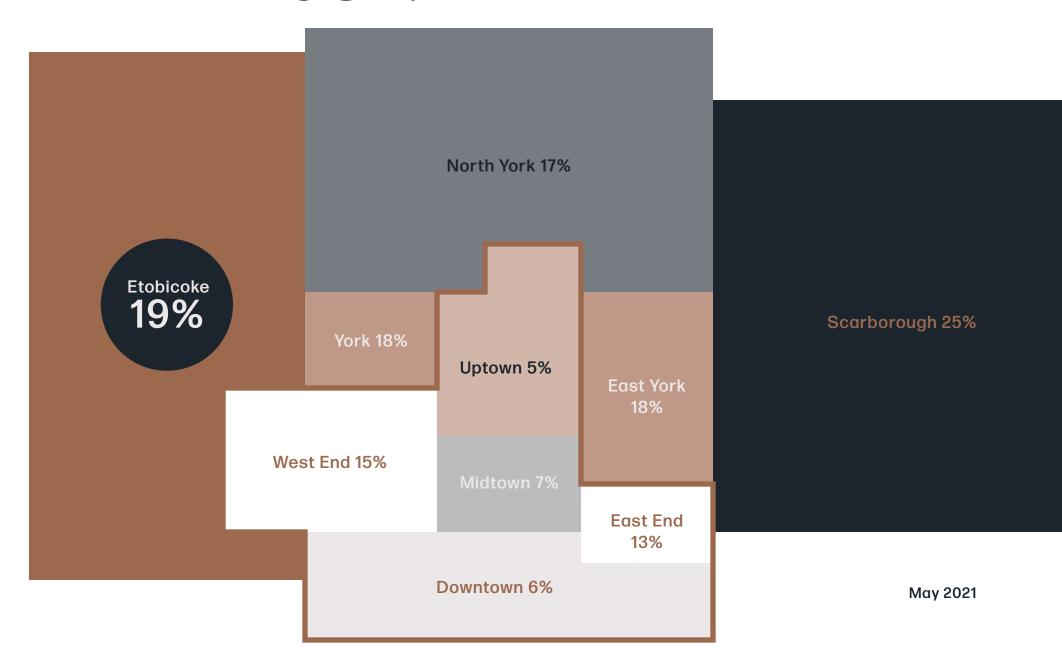
THE QUEENSWAY AND ETOBICOKE CORRIDOR

Etobicoke business centre has grown the fastest since 2014 vs the other 4 Toronto business centres.



WHERE HAVE TORONTO HOME VALUES JUMPED THE MOST?

Etobicoke is the second highest appreciated neighbourhood over the last year in comparison to all other Toronto neighbourhoods.



SCARCITY OF CONDOS IN ETOBICOKE

MISSISSAUGA

ETOBICOKE

TORONTO

3,724

condos for sale

4,519

condos for lease

778

condos for sale

405

condos for lease

WITHIN 2KM OF VERGE

34

condos for sale

19

condos for lease

3,650


condos for sale

4,729

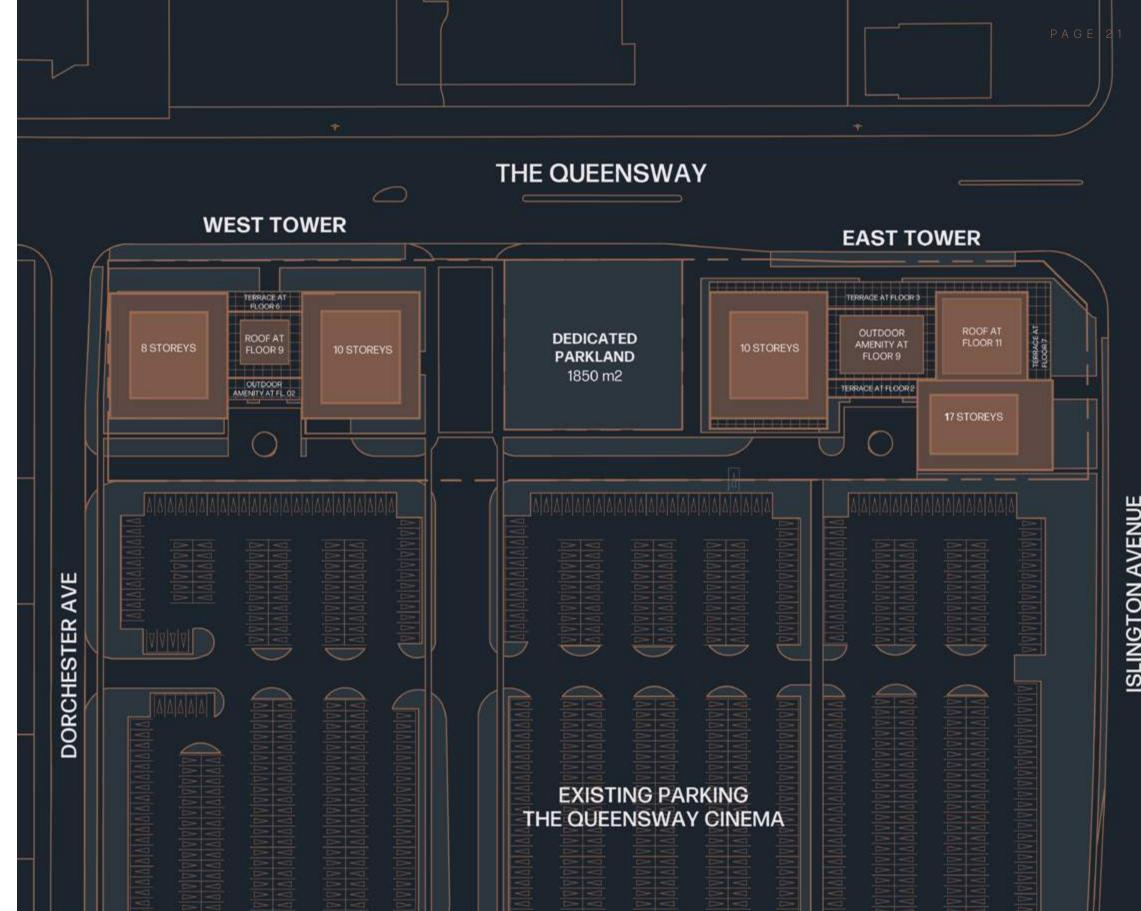
condos for lease

VERGE COMMUNITY HIGHLIGHTS

- · 2 Buildings
- · 545 Units
- · 3.25 Acre Site
- · 12,000 sq ft of indoor amenities
- · Over 12,500 sq ft of outdoor amenities
- · Over 30, 000 sq ft of expertly curated retail
- · Dedicated park between both buildings
- · 1Valet smart home throughout




VERGE SITE PLAN



VERGE WEST TOWER HIGHLIGHTS

- Double height lobby with concierge
- · State of the art parcel room
- State of the art fitness facility
- Content Studio (first of its kind)
- Creative space designed for co-working, meetings or arts and crafts

- Expansive outdoor terrace with games area, kids' play area, outdoor dining and lounge seating
- · 1Valet Integrated smart living throughout
- · Italian kitchens and vanities
- · 9ft smooth finish ceilings
- · Party Room & Cocktail Lounge



BUILDING AMENITIES

Ground Floor



BUILDING AMENITIES

9th Floor





















VIEWS





VIEWS

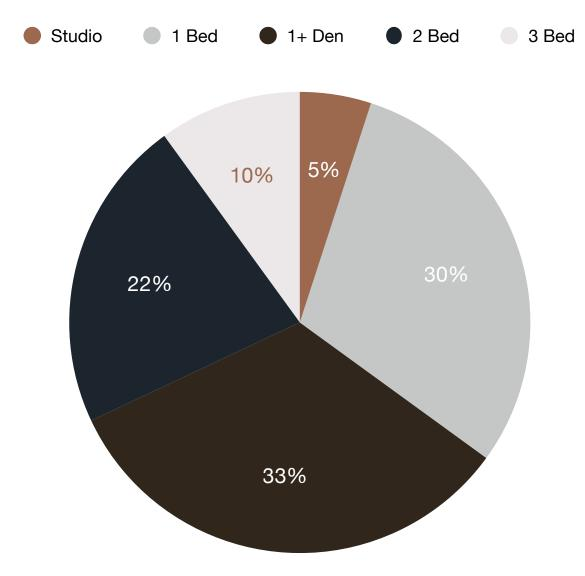




3 Bed

PERFECTLY CURATED UNIT TYPES TO MATCH DEMAND

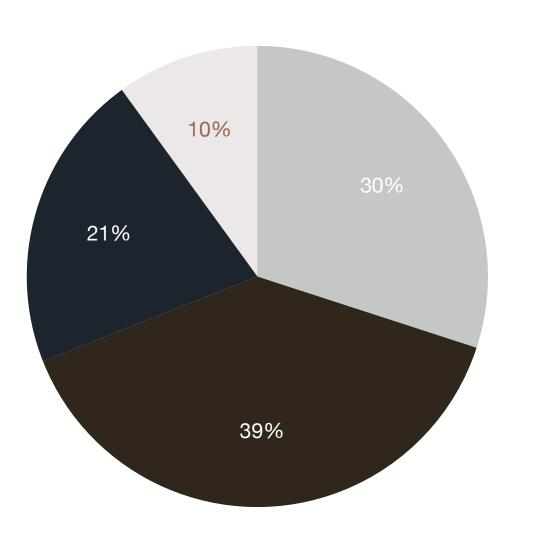
Demand for Pre-construction Units Sold in 2021:



Verge Unit Mix:

1+ Den

1 Bed



2 Bed

UPCOMING PROJECT PRICING

Q1 of 2021 pre-constructions condo sales in the GTA in were sold at an average of \$1,261 PSF

MISSISSAUGA

\$1,178 PSF

VERGE

\$1,150 PSF

project average including parking

TORONTO

\$1,419 PSF

INVESTORS, MORE THAN EVER, ARE LOOKING FOR WELL PRICED UNITS TO BUY.

70% of inventory under \$750K including parking 25% of inventory between \$750K - \$900K including parking Only 5% of inventory will be over \$900K including parking